

BRUSHLESS MOTOR CATALOG



Brushless motor lineup

Brushless DC Motors / Controllers Frameless Brushless DC Motors **Geared Motors** Flange Dimension Motor Controllers **Stator Diameter** Motor Reduction Ratio 10:1 Reduction Ratio 20:1 IA-D5BZA **IB-D5BZA** 100mm 120mm **Coming Soon** IS-B5BZA (with Hall sensors) Coming Soon **Coming Soon** IA-C5BZA **IB-C5BZA** 85_{mm} 90mm MS-94BZC IS-94BZC (with Hall sensors) MS-94BZA MS-94BZB MS-94BZD MS-94BZE MS-94BZF DS-34EC1-IS221 IA-B4BZA **IB-B4BZA 60mm 75mm** DS-34EC1-IS311 IS-74BZA (with Hall sensors) **Coming Soon** Coming Soon IA-A3BZA **IB-A3BZA** 85_{mm} 60mm

Compact design enabling efficient packaging

Mabuchi brushless motors generate high output for the size. Engineered to be thin, their architecture provides freedom in product design. Combined with the compact motor controllers, Mabuchi motors enable efficient packaging by securing more space for the battery and other components.

IR-94BZA (with resolver)

IPX4-rated waterproof design

robots, agricultural robots).

MR-94BZB

MR-94BZA

IS MS IR

MR DS DR

Mabuchi motors and controllers have an IPX4 waterproof rating. The water-resistant design is ideal for products operated in demanding and outdoor conditions (e.g. delivery

Motor efficiency up to 90%

Coming Soon

Mabuchi motors offer high efficiency (ratio of electrical energy input to mechanical energy output) due to their unique magnetic circuit design, thus improving power consumption and contributing to carbon neutrality and Sustainable Development Goal metrics.

Low-EMI design

DR-40FC1 DR-40FC3

IS IR

Mabuchi motor controllers have an EMI-suppressing design, compliant with CISPR32 Class B, which minimizes the risk of product malfunction caused by communication failures due to interference. As such, no external noise-suppressing is needed.

02

IS MS IR

MR DS DR



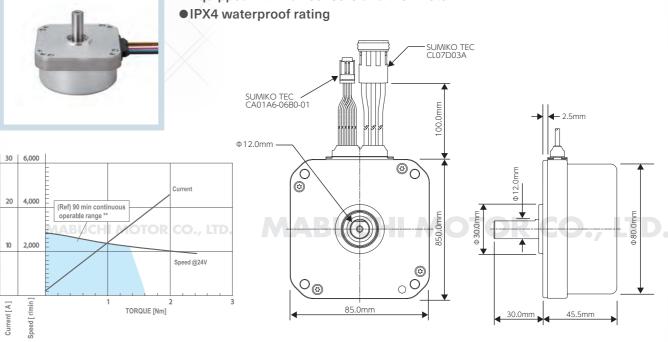
IS Series

The IS Series brushless DC motors equipped with uniquely-designed magnetic circuit are optimized for battery-powered commercial robots and various types of industrial equipment. Available in three different rated outputs and three different flange side dimensions.

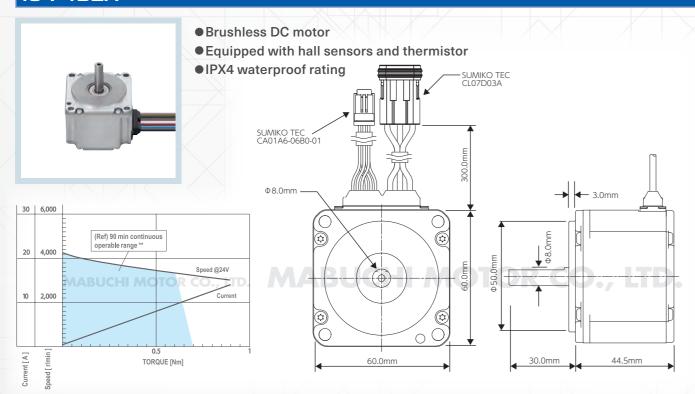
Model	IS-74BZA	IS-94BZC	IS-B5BZA	
Instant Maximum Output	280 W (10 sec max)	410 W (10 sec max)	1,000 W (10 sec max)	
Instant Maximum Torque	0.9 Nm (10 sec max)	2.0 Nm (10 sec max)	4.0 Nm (10 sec max)	
Rated Voltage	24	V	48 V	
Rated Output	200 W	250 W	600 W	
Rated Torque	0.6 Nm	1.0 Nm	2.3 Nm	
Rated Speed	3,200 r/min	2,400 r/min	2,660 r/min	
Operating Voltage	15-55 V			
Size	60.0 mm x 60.0 mm x length: 44.5 mm	0.0 mm x 60.0 mm x length: 44.5 mm 85.0 mm x 85.0 mm x length: 45.5 mm		
Weight	520 g	830 g	1,760 g	
Withstand Voltage	500 V AC 1 minute (between terminal and case)			
Insulation Resistance	10 MΩ (min.) (500 V DC)			

IS-94BZC

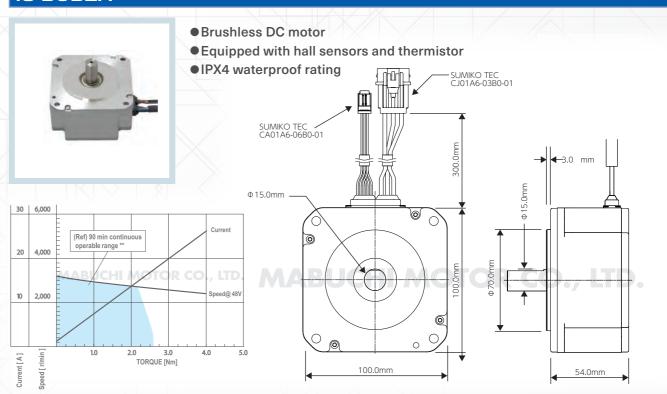
- Brushless DC motor
- Equipped with hall sensors and thermistor



IS-74BZA



IS-B5BZA



04

MS Series

The MS Series motors are a combination of the IS series motors with specifically designed optional accessories (gear reducer, static brake, foot-mount, wheel) for high torque and drive applications.

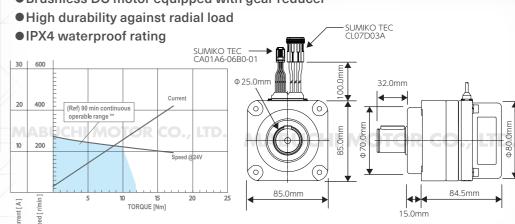
Model	MS-94BZA	MS-94BZB	MS-94BZC	
Instant Maximum Output	342 W (10 sec max)			
Instant Maximum Torque	17.2 Nm (10 sec max)			
Rated Voltage		24 V		
Rated Output		202 W		
Rated Torque		8.6 Nm		
Rated Speed		225 r/min		
Operating Voltage	15-55 V			
Size	85.0 mm x 85.0 mm x length: 84.5 mm	W:150.0 mm x D:187.5 mm x H:200.0 mm (Wheel Diameter: Ф150.0 mm)		
Weight	2.2 kg	2.8 kg	4.5 kg	
Reduction Ratio	10.33			
Allowable Radial Load Bearing	700 N			
Allowable Load Inertia	0.6 kg/m² max (Applicable Acceleration Rate: 200 r/min/s)			
Withstand Voltage	500 V AC 1 minute (between terminal and case)			
Insulation Resistance	10 MΩ (min.) (500 V DC)			
Electromagnetic Brake	Power-off type, Release voltage 24 V, at 20°C (ambient)			
Material			Wheels, Brackets: ADC12	
Iviaterial			Wheels: Natural rubber	

Model	MS-94BZD	MS-94BZE	MS-94BZF		
Instant Maximum Output	327W (10 sec max)				
Instant Maximum Torque		30.0 Nm (10 sec max)			
Rated Voltage		24 V			
Rated Output		203 W			
Rated Torque		16.0 Nm			
Rated Speed		121 r/min			
Operating Voltage	15-55 V				
Size	85.0 mm x 85.0 mm x length: 105.5 mm	85.0 mm x 85.0 mm x length: 105.5 mm 85.0 mm x 85.0 mm x length: 147.5 mm			
Weight	2.8 kg	3.4 kg	5.1 kg		
Reduction Ratio	20				
Allowable Radial Load Bearing	700 N				
Allowable Load Inertia	0.6 kg/m² max (Applicable Acceleration Rate: 200 r/min/s)				
Withstand Voltage	500 V AC 1 minute (between terminal and case)				
Insulation Resistance	10 MΩ (min.) (500 V DC)				
Electromagnetic Brake	Power-off type, Release voltage 24 V, at 20°C (ambient)				
Material			Wheels, Brackets: ADC12		
iviaterial			Wheels: Natural rubber		

MS-94BZA



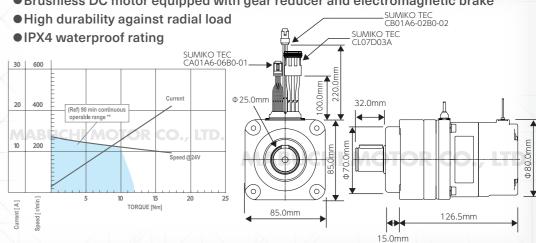
Brushless DC motor equipped with gear reducer



MS-94BZB



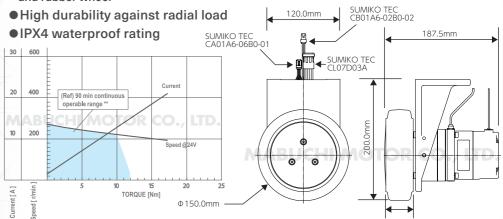
Brushless DC motor equipped with gear reducer and electromagnetic brake*



MS-94BZC



• Brushless DC motor equipped with gear reducer, electromagnetic brake*, foot-mount, and rubber wheel

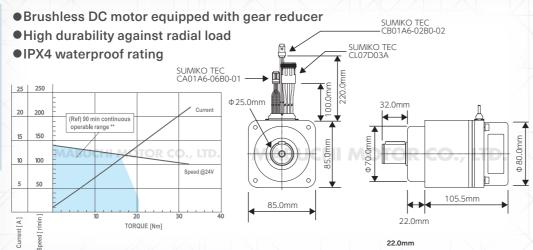


*Electromagunetic brakes are to maintain constant speed and cannot be used for braking.

MS Series

MS-94BZD

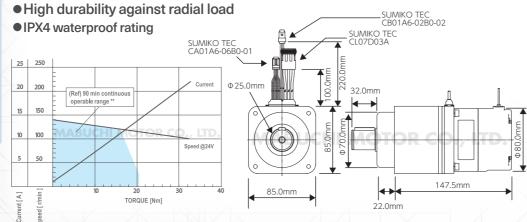




MS-94BZE



Brushless DC motor equipped with gear reducer and electromagnetic brake*



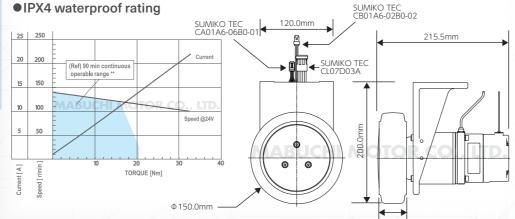
*Electromagunetic brakes are to maintain constant speed and cannot be used for braking.

*Electromagunetic brakes are to maintain constant speed and cannot be used for braking

MS-94BZF



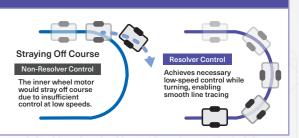
- Brushless DC motor equipped with gear reducer, electromagnetic brake*, foot-mount, and rubber wheel
- High durability against radial load



Features of IR/MR Series Motor Integrated with Resolver

Elaborate Speed Controlling

The motor speed is controllable in the 0-4,000 rpm range, ensuring smooth and precise rotation.



Precise Positioning

The motor is equipped with a resolver sensor capable of 15-bit resolution, which provides more precise positioning compared to hall sensors.

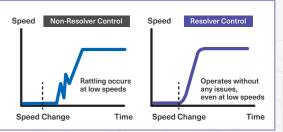
Resolution capability of conventional Hall sensor 42 resolution capability/R ≒ 4-bit, 360 degrees/42=8.6 degrees

Resolution capability of Resolver 56,000 resolution capability /R≒15-bit, 360 degrees/56,000=0.006 degrees



Smooth Acceleration and Motion

Due to the higher angular resolution of the resolver sensor, motor speed response is greatly improved; resulting in smooth, jerk-free acceleration and motion.



Can be operated at 24-48 V range

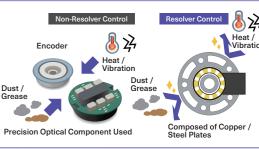
The motor and controller are optimized for 24-48 V DC battery-powered systems but have an overall operating range of 17-60 V.





Robust Sensor Construction with Stable Sensing Capability

The uniquely engineered and in-house built resolver sensor has a far higher resistance to heat, grease, dust and vibration compared to conventional encoders. The sensor, composed of copper and steel plates, is robust and continues to perform reliably even in severe operating conditions.

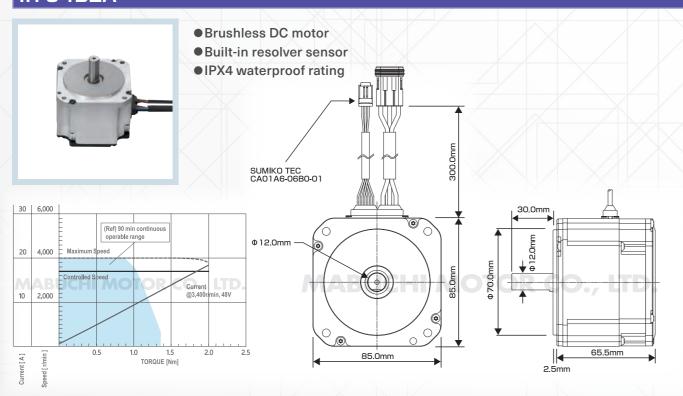


IR/MR Series

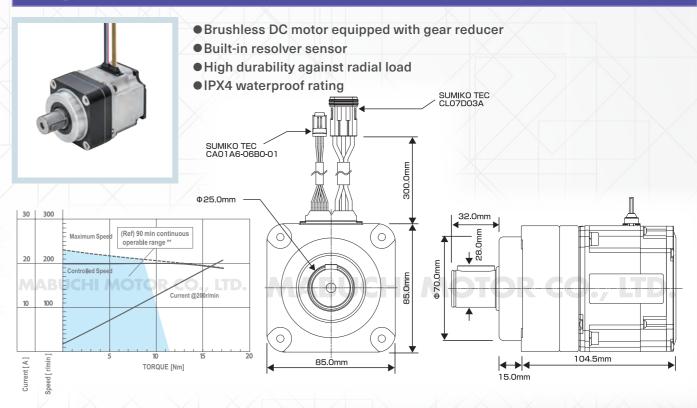
The IR/MR Series motors come equipped with a resolver sensor equivalent to a 15-bit encoder for precise motion sensing and feedback. The IR/MR Series motors are ideal for applications where precise stationary or low-speed motion control is required (e.g. autonomous mobile robots (AMRs), automated guided vehicles (AGVs), etc.).

Model	IR-94BZA	MR-94BZA	MR-94BZB	
Instant Maximum Output	710 W (10 sec max)	320 W (10 sec max)		
Instant Maximum Torque	2.0 Nm (10 sec max)	17.2 Nm (10 sec max)		
Rated Voltage	48 V	24	1 V	
Rated Output	355 W	180	0 W	
Rated Torque	1.0 Nm	8.6	Nm	
Rated Speed	3,400 r/min	200 r/min		
Operating Voltage		17-60 V		
Size	85.0 mm x 85.0 mm x length: 65.5 mm	85.0 mm x 85.0 mm x length: 104.5 mm 85.0 mm x 85.0 mm x length: 143.0		
Weight	1.1 kg	2.5 kg	3.1 kg	
Reduction Ratio		10.33		
Allowable Radial Load Bearing		700 N		
Allowable Load Inertia		0.6 kg/m² max (Applicable Acceleration Rate: 200 r/min/s)		
Withstand Voltage	500 V AC 1 minute (between terminal and case)	500 V AC 1 minute (between terminal and case)		
Insulation Resistance	10 MΩ (min.) (500 V DC)	10 MΩ (min.) (500 V DC)		
Electromagnetic Brake			Power off type, Release voltage 24V, at 20°C (ambient)	

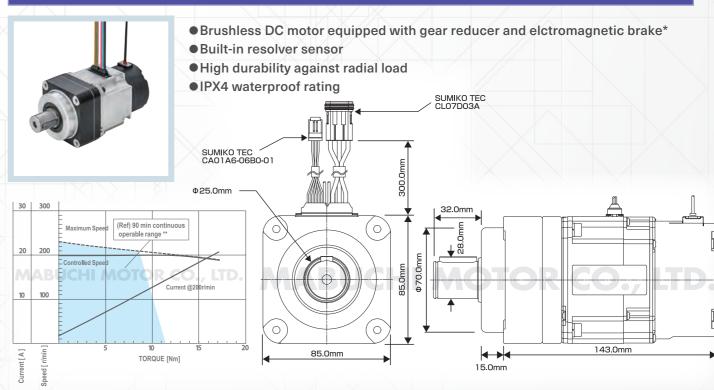
IR-94BZA



MR-94BZA



MR-94BZB



*Electromagunetic brakes are to maintain constant speed and cannot be used for braking.

DS/DR Series (Controllers) Optional Cables

DS/DR Series

The DS/DR Series controllers are optimized to work with battery-powered systems using Mabuchi motors. The controllers offer easy integration with no interference due to their low-EMI design and capability.



Model	DS-34EC1-IS311	DS-34EC1-IS221	DR-40FC1	DR-40FC3
Compatible Models	For IS-74	For IS-94/MS-94	For IR-94/MR-94	
Sensor System	Hall S	Sensor	Resolver Sensor	
Power-Supply Voltage Specifications	24-36 V DC (battery) Input	Voltage Range: 17-45 V DC	24-48 V DC (battery) Input Voltage Range: 17-60 V DC	
Rated Output Current	9 A	rms	11.5 A	Arms
Peak Output Current	29 Apeak	29 Apeak 50 Apeak 37 Apeak		peak
Drive Method	Sine Wave Drive (Advanced Ignition Map)		Vector Control	
Control Function	Speed Control		Speed Control (Under Development: Torque Control, Positioning Control)	
Mandated Revolution Speed Range	100-4,000 r/min 60-3,000 r/min		0-4,000 r/min	
Interface	CAN Communication (Terminating Resistance: Enables Electrical Current Transition)		CAN Communication (Without Terminating Resistance)	CAN Communication (With Terminating Resistance
Size	W:116 mm × D:88 mm × H:29 mm			
Weight	220 g			
Waterproofing	IPX4			
Low Radiation Noise	CISPR32 Class B Compliant, EN55011 Class B Compliant			
Withstand Voltage	500 V AC 1 minute (Between Power Input Terminal and Case)			
Insulation Resistance	10 MΩ (min.) (500 V DC)			

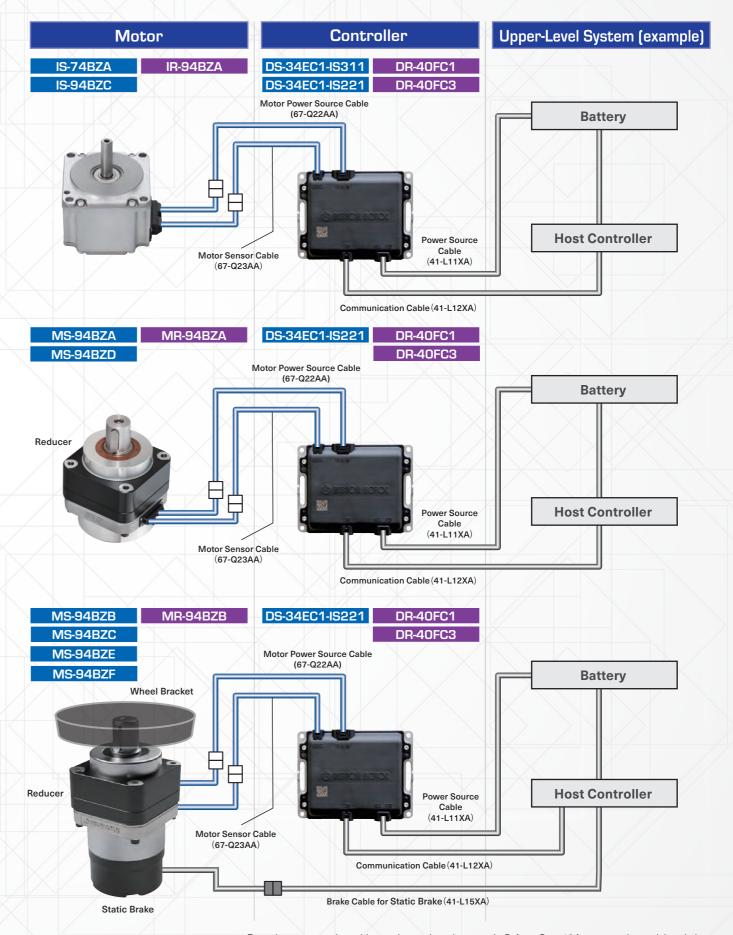
Extension / Connection Cables

Extension and connection cables are available for purchase separately to further expand system integration.



Classification	on	Motor Extension Cable		Controller Connection Cable	
Product Na	ne For Motor Power Source	For Motor Sensor	For Static Brake	For Power Source	For Communication
Part Numb	er 67-Q22AA	67-Q23AA	41-L15XA	41-L11XA	41-L12XA
Length	1 m	1 m	1 m	1 m	1 m
Applicable M	odel IS/IR/MS/MR Series	IS/IR/MS/MR Series	MS/MR Series (With Brake)	DS/DR Series	DS/DR Series

System Configurations



Extension or connection cables can be purchased separately. Refer to Page 12 for part number and description.

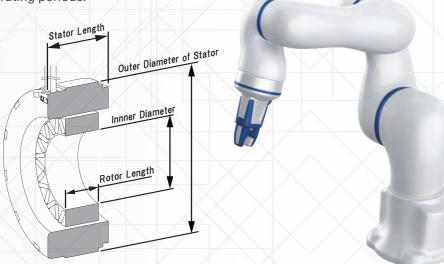
IA-IB Series

The IA-IB series frameless hollow-bore brushless DC motors are designed for robots or other non-automotive applications where built-in motors are required.

Suits a Wide Range of Applications
The motors, consisting of the rotor and stator, are available in four different outputs (200-960 W @48 V) and sizes (outer diameter of the stator, 60-120 mm).

Energy Saving Design
Uniquely engineered magnetic circuit helps to sustain high energy efficiency over long operating periods.

Smooth Movement Low cogging for smooth motion.



downsizing.

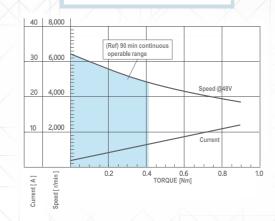
Smaller, Lighter Products

The motor simply consists of the rotor and stator for easy installation and product

/						
Model	IA-A3BZA/IB-A3BZA	IA-B4BZA/IB-B4BZA	IA-C5BZA/IB-C5BZA	IA-D5BZA/IB-D5BZA		
Instant Maximum Torque	0.9 Nm (5 sec max)	2.1 Nm (5 sec max)	5.0 Nm (5 sec max)	11.0 Nm (5 sec max)		
Rated Voltage		48 V				
Rated Output	200 W	500 W	650 W	950 W		
Rated Torque	0.42 Nm	0.9 Nm	1.3 Nm	3.4 Nm		
Rated Speed	4,600 r/min	5,300 r/min	4,800 r/min	2,700 r/min		
Operating Voltage	15-55 V					
Outer Diameter of Stator	Ф 60.0 mm	Φ 75.0 mm	Ф 90.0 mm	Ф 120.0 mm		
Inner Diameter	Ф 26.0 mm	Φ 26.0 mm Φ 35.0 mm Φ 48.0 mm Φ 55.0 m				
Stator Length	25.0 mm	32.0 mm	39.65 mm	45.1 mm		
Rotor Length	14.2 mm	18.4 mm	22.9 mm	23.6 mm		
Weight	190 g	360 g	600 g	1,350 g		
Withstand Voltage	500 V AC 1 minute (Between the Lead Line and Laminated Core Part)					
Insulation Resistance	10 MΩ (min.) (500 V DC)					

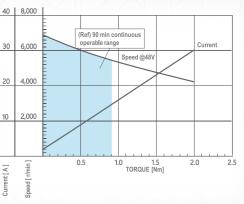
Rated output, torque, and speed differs depending on the heat dissipation of the customer's casing.

IA-A3BZA / IB-A3BZA

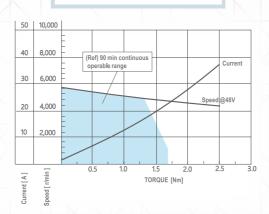


IA-B4BZA / IB-B4BZA



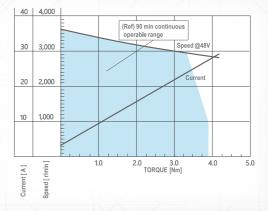


IA-C5BZA / IB-C5BZA



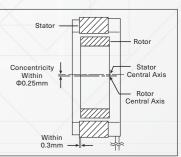
IA-D5BZA / IB-D5BZA





Installation Notes:

- Shafts, bearings and other parts needed for mounting the motor are not included.
- Take precautions when installing the rotor into the stator to prevent contact with surrounding parts due to magnet attraction or repulsion.
- Set the rotor/stator coaxially and ensure the gap between the rotor and stator (stack) is per the criteria as shown.
- For more details, instruction manuals can be downloaded from Mabuchi website.





https://www.mabuchi-motor.com

Worldwide Network

WORLDWIDE HEADQUATERS 430 Matsuhidai, Matsudo City, Chiba 270-2280, JAPAN 81-47-710-1868

MABUCHI MOTOR (EUROPE) GmbH Herriotstrasse 1, 60528 Frankfurt am Main, Germany 49-69-6690220

MABUCHI MOTOR (SHANGHAI)
MANAGEMENT CO., LTD. SHENZHEN BRANCH
Unit 1601, Excellence Times Plaza, No.4068,
Yitian Road, Futian District, Shenzhen City,
Guangdong Province, 518017 China
86-755-2399-8568

MABUCHI MOTOR DANANG LTD. LotA2, No.3 street, Hoa Khanh Industrial Zone, Hoa Khanh Bac Ward, Lien Chieu District, Da Nang City, Vietnam 84-236-3731931 MABUCHI MOTOR AMERICA CORP. 3001 West Big Beaver Road, Suite 328, Troy, MI 48084 U.S.A. 1-248-816-3100

MABUCHI MOTOR ELECTROMAG SA Chemin du Dévent 7 Z.I. Larges Pièces A, 1024 Ecublens, Switzerland 41-21-694-1600

MABUCHI TAIWAN CO., LTD. No.18, Chunghwa Road, Hsinchu Industrial District, Hsinchu, 30352 Taiwan 886-3-598-1111

MABUCHI MOTOR KOREA CO., LTD. Ace High-End TowerIII 1403, 145, Gasan Digital 1-Ro,Geumcheon-Gu, Seoul, 08506 Korea 82-2-534-8131 MABUCHI MOTOR MEXICO S.A. DE. C.V. Circuito Cerezos Oriente #105, Parque Industrial San Francisco IV, San Francisco De Los Romo, AGS 20355 Mexico 52-449-478-3200

MABUCHI MOTOR (SHANGHAI)
MANAGEMENT CO., LTD.
Room 1506-1510, Metro Plaza, No.555 Lou Shan
Guan Road, Changning District, Shanghai,
200051 China
86-21-6208-5666

MABUCHI MOTOR (SINGAPORE) PTE. LTD. 111, North Bridge Road, #21-02 Peninsula Plaza, Singapore 179098 65-6339-9991

MABUCHI MOTOR (THAILAND) CO., LTD. 4345 Bhiraj Tower at BITEC, 12Fl., Unit 1201, Sukhumvit Road, South-Bangna Sub-district, Bangna District, Bangkok, 10260, Thailand 66-2-091-0624